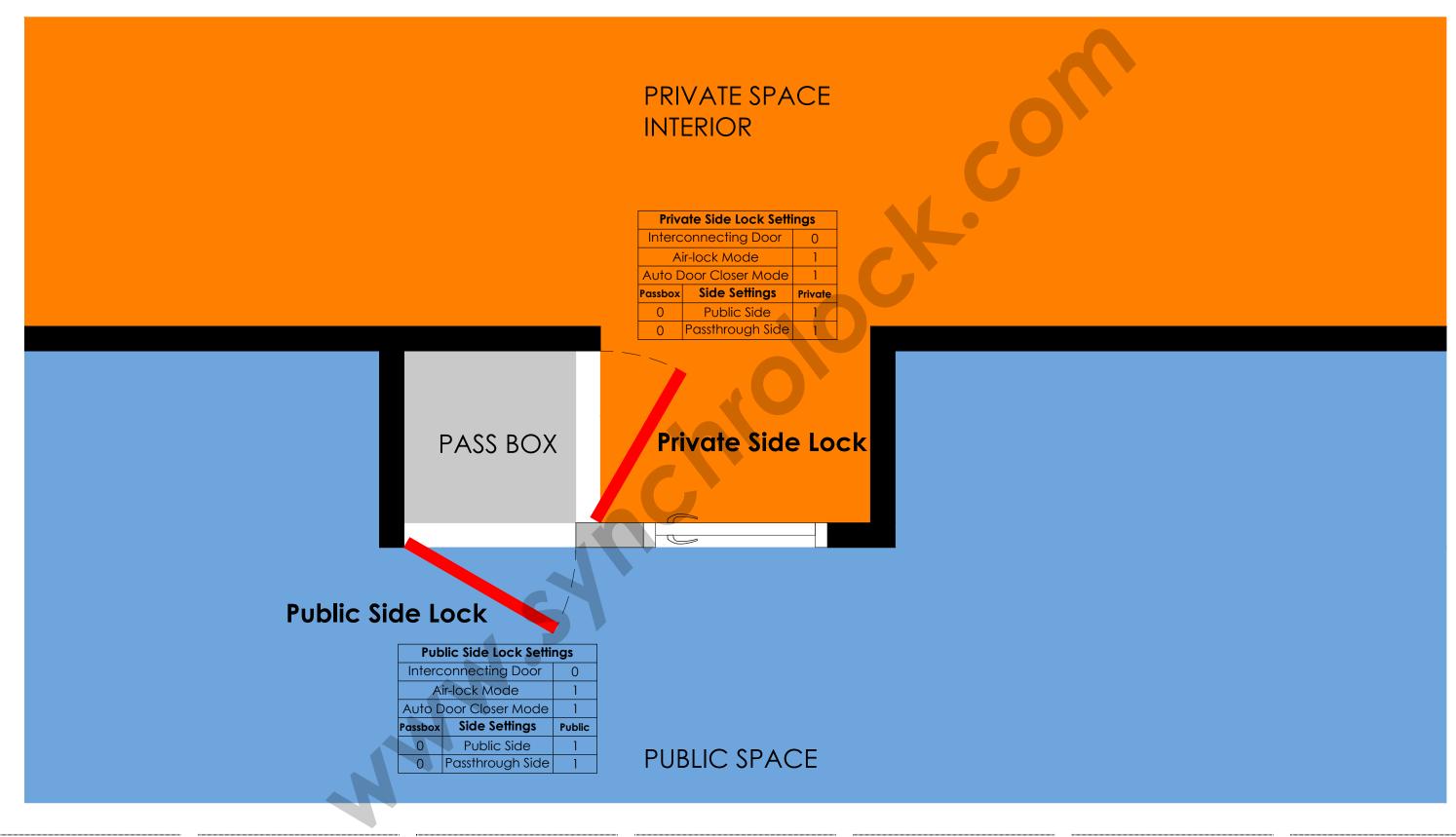
Standard 2 door Passbox

Synchrolock Installed Door



Privacy Protected passbox mode

Both sides can insert/withdraw things from each side one at the time, but both doors cannot be opened simultaneously.

*Doors can be either sliding or swinging

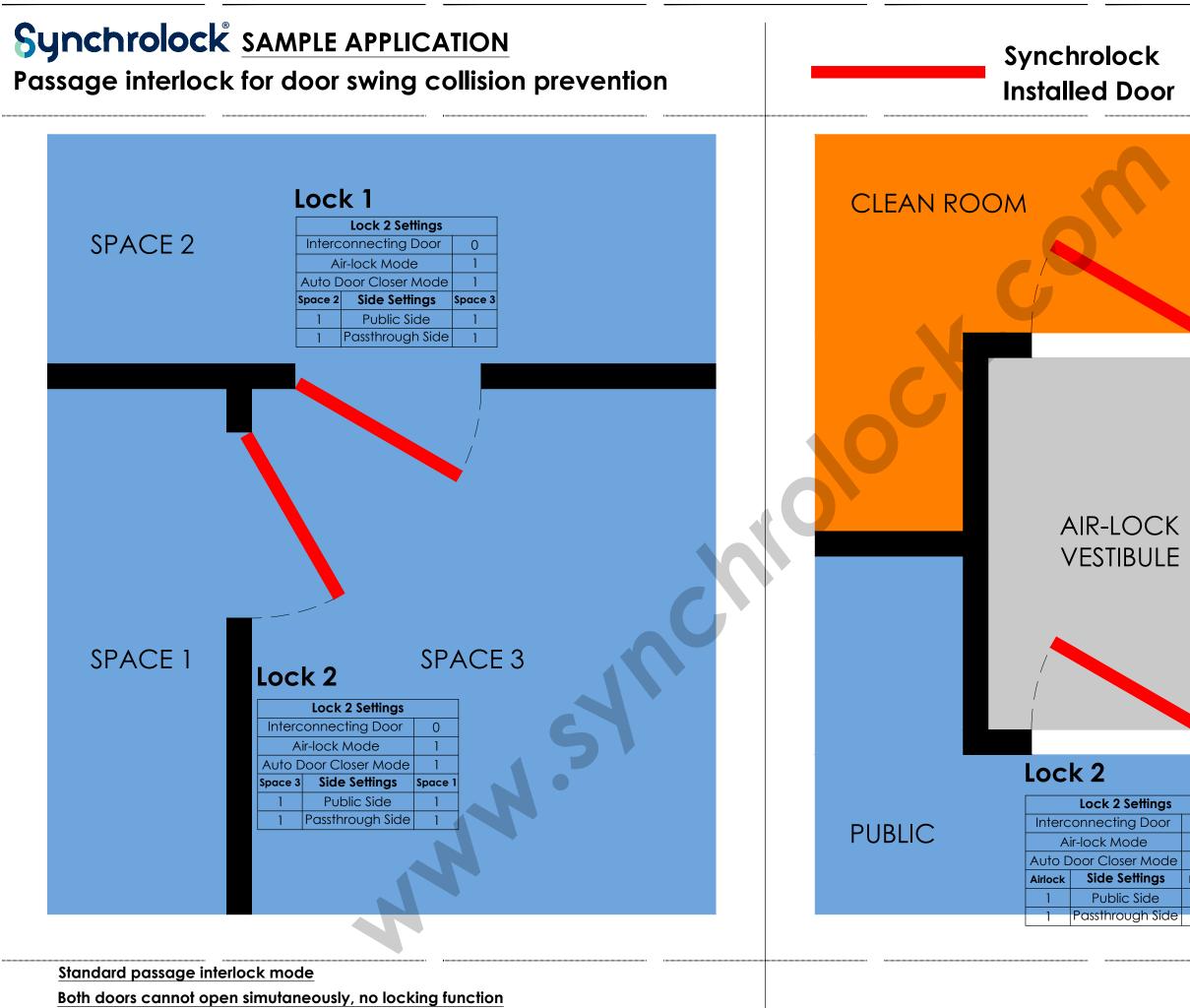
**Auto Door Closer is necessary

****More doors can be added with the same behaviour

*Diagram For Illustration Only

r May 2023 Version 1.0





*Doors can be either sliding or swinging

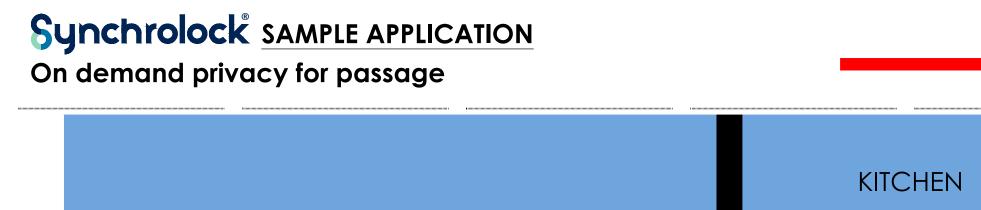
**Auto Door Closer is necessary

***More doors can be added with the same behaviour

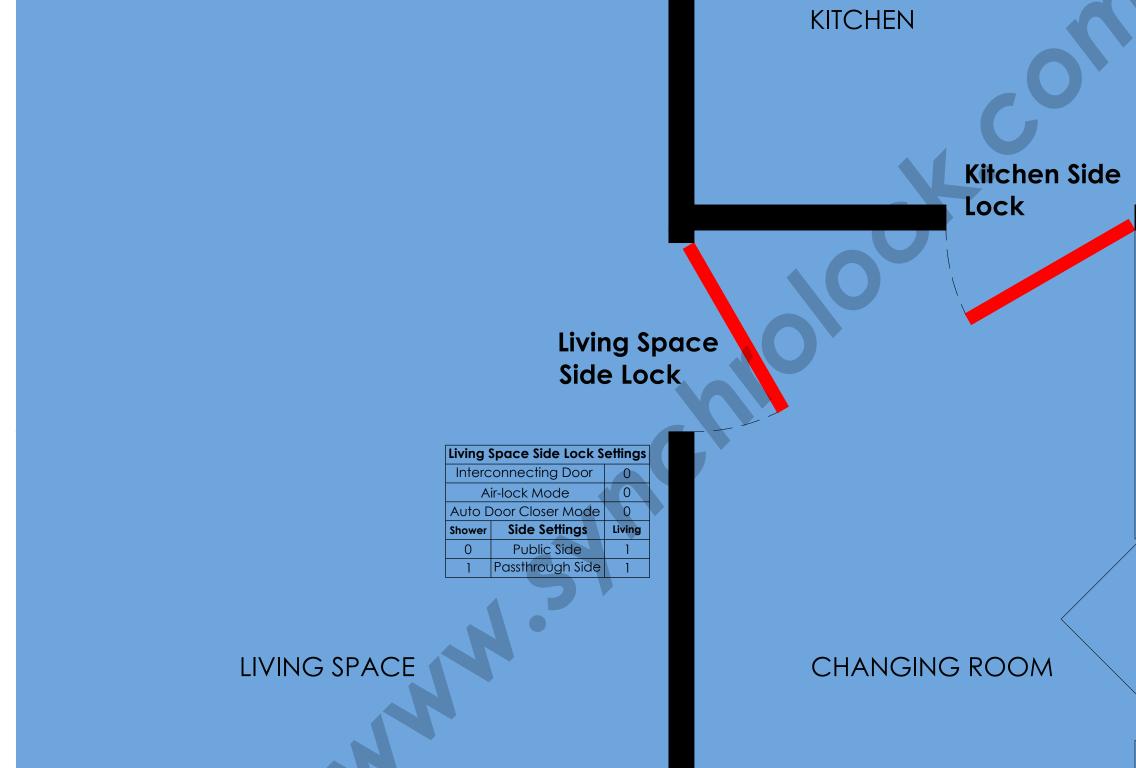
r May 2023 Version 1.0

		Loc	k 1	
LOCK 1 Lock 2 Settings				
		Interc	connecting Door	0
			ir-lock Mode	1
			Door Closer Mode	1
		Airlock	Side Settings	Clean
		1	Public Side	1
		1	Passthrough Side	1
`V				
CK LE				
F				
gs]		
or	0			
	1			
de	1			
S	Public			
	1			
ide	1			
-		L		









Convenience prioritized with normally opened doors

Synchronized locking and unlocking of both doors only

*Doors can be either sliding or swinging

**Auto Door Closer is not needed

****More doors can be added with the same behaviour

*Diagram For Illustration Only

r May 2023 Version 1.0

Kitc	hen Side Lock Sett	ings
Interc	connecting Door	0
	ir-lock Mode	0
	Door Closer Mode	0
Shower	Side Settings	Kitchen
0	Public Side	1
1	Passthrough Side	1
		<u>ب</u>
		Ч
]		
	SHOWER	SPA

arashima

Standard Interlock for Meeting Room with multiple access

OFFICE SPACE Lock 1 Lock 1 Settings Interconnecting Door 0 Air-lock Mode 0 Auto Door Closer Mode Side Settings Meeting Office Meeting Public Side 0 0 Passthrough Side MEETING ROOM

Convenience prioritized with normally closed doors

Synchronized locking and unlocking of both doors only

*Doors can be either sliding or swinging

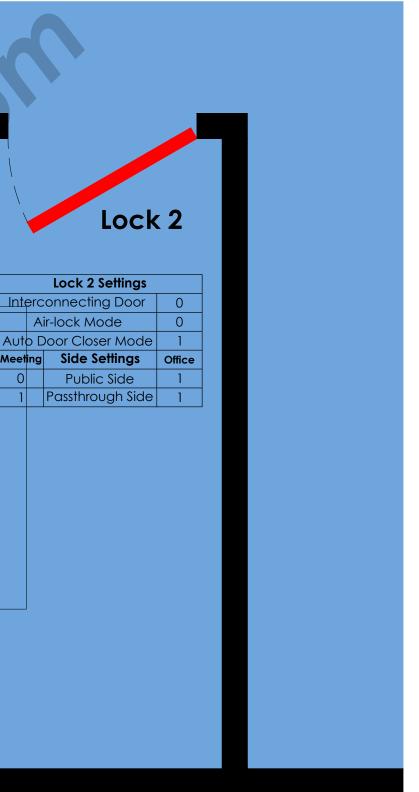
**Auto Door Closer is necessary

****More doors can be added with the same behaviour

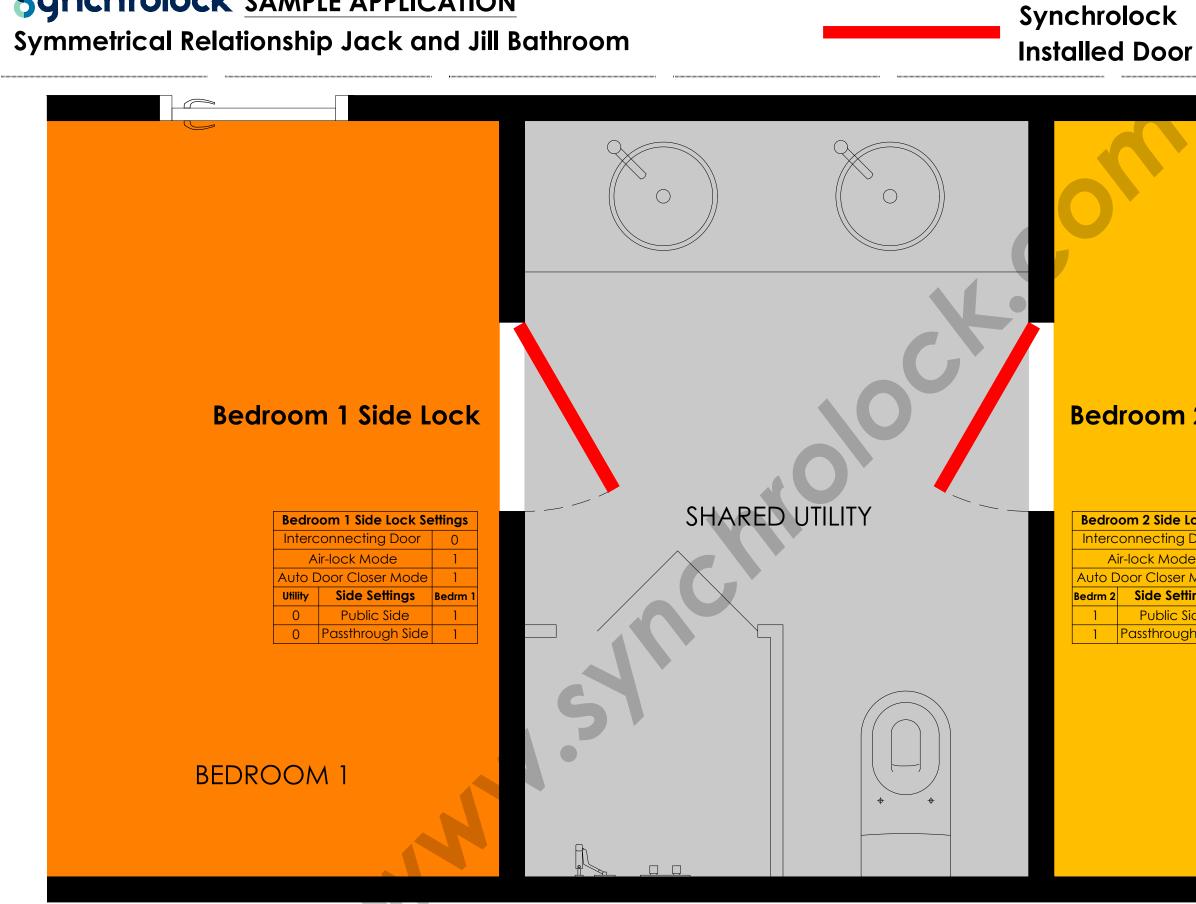
*Diagram For Illustration Only

Installed Door May 2023 Version 1.0

Synchrolock







Privacy Protected utility sharing mode

Synchrolock SAMPLE APPLICATION

Both sides can access the shared utility from each bedroom one at a time, but cannot cross into the other bedroom

*Doors can be either sliding or swinging

**Auto Door Closer is necessary

***More doors can be added with the same behaviour

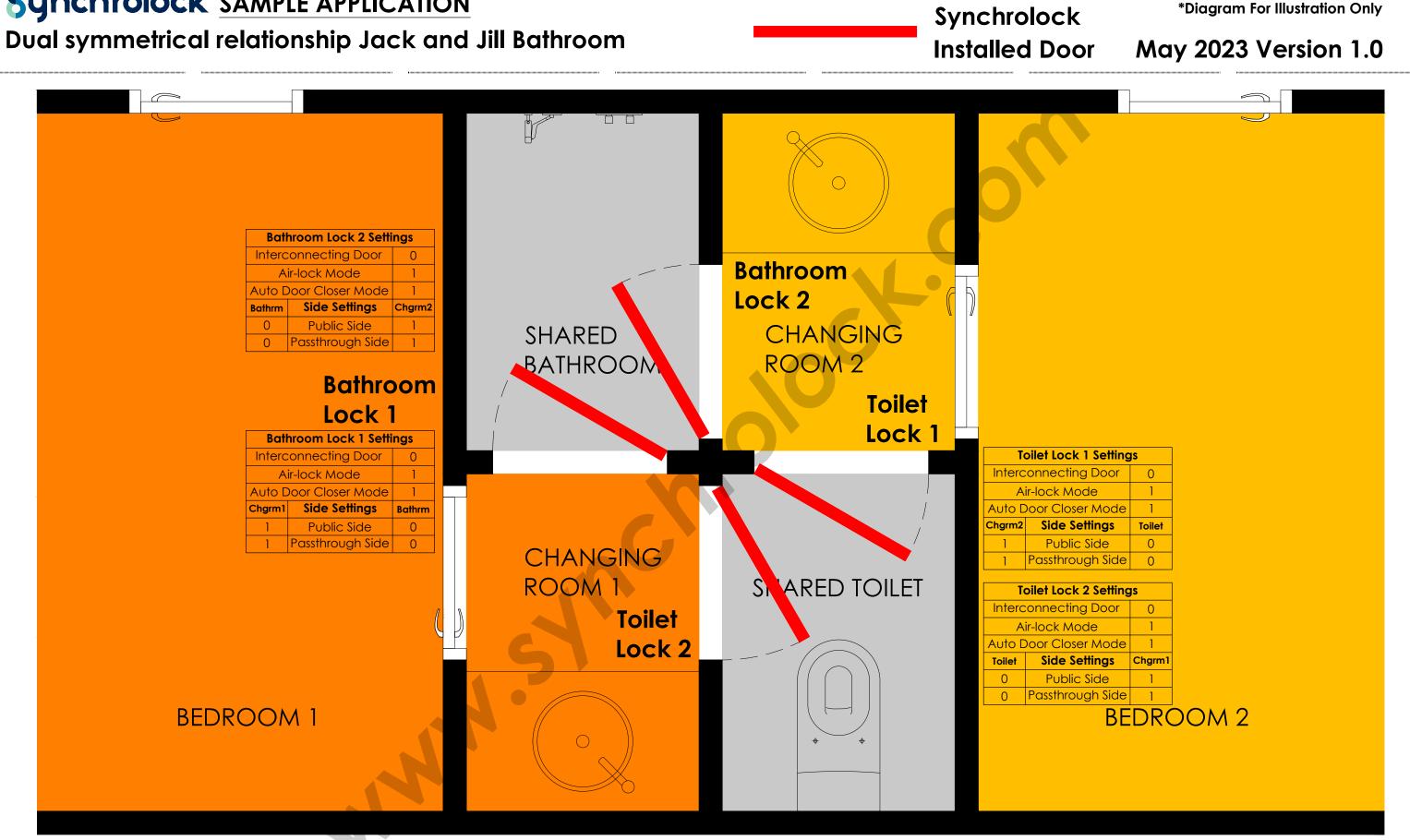


Bedroom 2 Side Lock

Lock Settings			
g Door	0		
de	1		
r Mode	1		
ttings	Utility		
Side	0		
gh Side	0		



Synchrolock



Privacy Protected utility sharing mode, bathroom locks and toilet locks are configured as 2 separate Synchrolock group Both sides can access the shared utility from each changing room one at a time, but cannot cross into the other changing room

*Doors can be either sliding or swinging

**Auto Door Closer is necessary

***More doors can be added with the same behaviour

oroshimo

Synchrolock SAMPLE APPLICATION Symmetrical Relationship Jack and Jill Bathroom

Synchrolock **Installed** Door



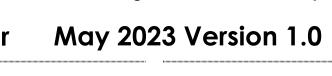
Privacy Protected utility sharing mode

Both sides can access the shared utility from each bedroom one at a time, but cannot cross into the other bedroom

*Doors can be either sliding or swinging

**Auto Door Closer is necessary

***More doors can be added with the same behaviour



*Diagram For Illustration Only

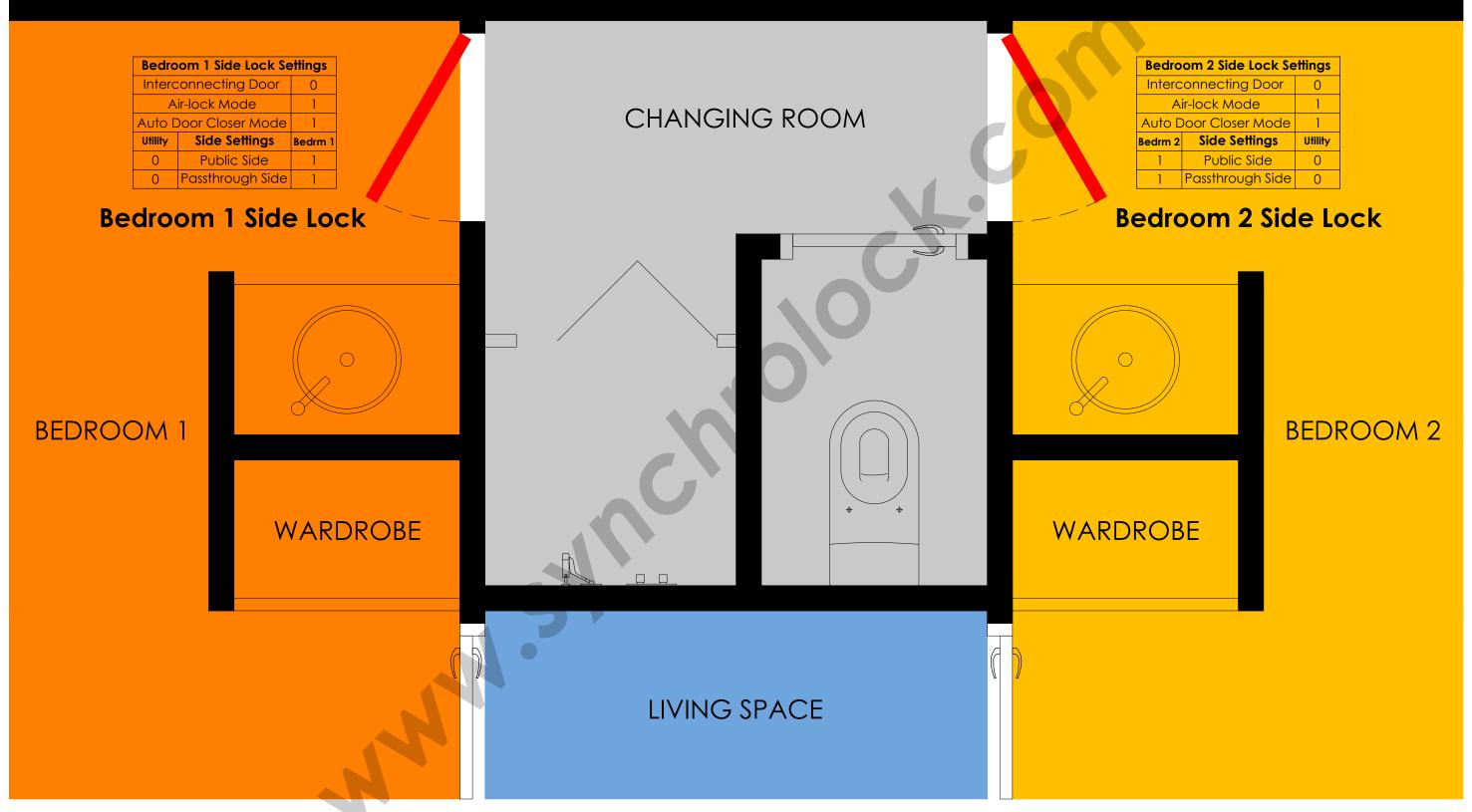


Lock Settings			
g Door	0		
de	1		
r Mode	1		
ttings	THERE A		
inings	Utility		
Side	0		
	,		



Synchrolock SAMPLE APPLICATION Symmetrical Relationship Jack and Jill Bathroom

*Diagram For Illustration Only Synchrolock **Installed** Door May 2023 Version 1.0



Privacy Protected utility sharing mode

Both sides can access the shared utility from each bedroom one at a time, but cannot cross into the other bedroom

*Doors can be either sliding or swinging

**Auto Door Closer is necessary

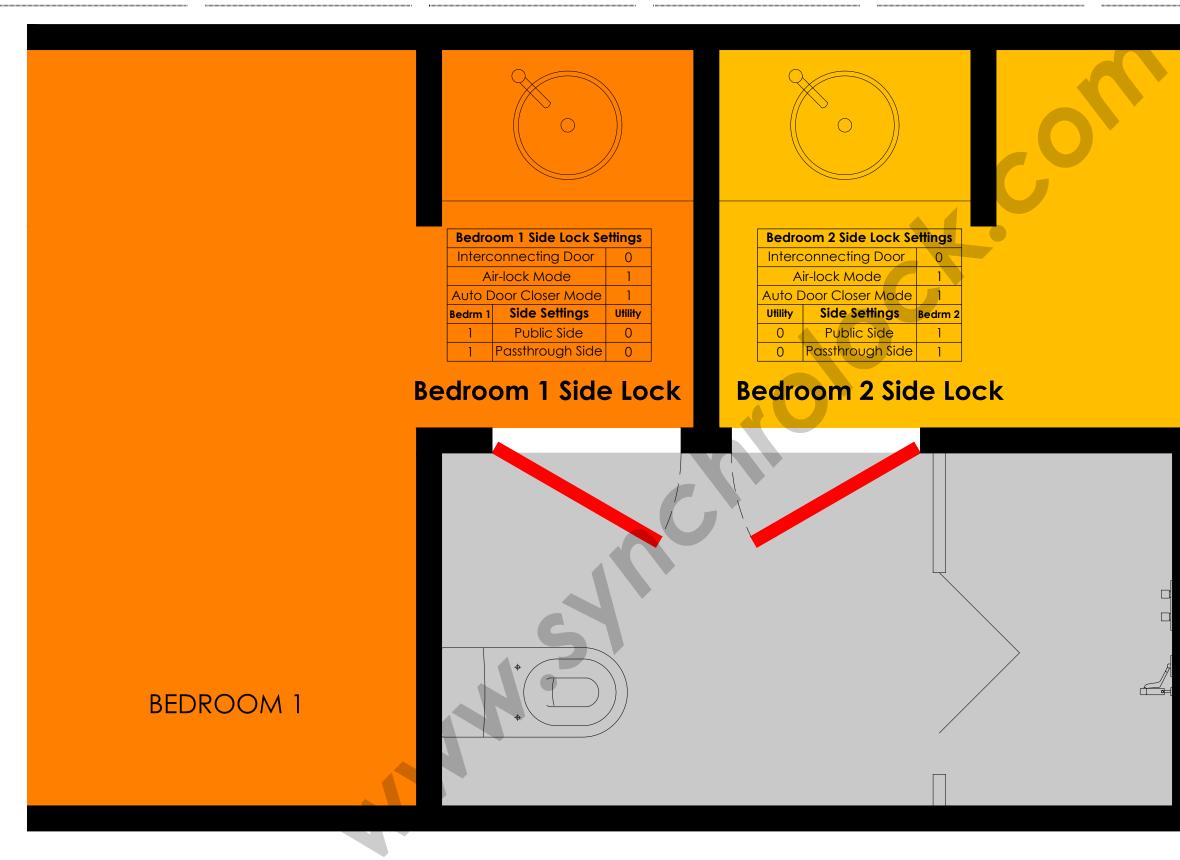
***More doors can be added with the same behaviour

Bedroom 2 Side Lock Settings			
Interconnecting Door 0			
Air-lock Mode 1			
Auto Door Closer Mode 1			
Bedrm 2	Side Settings	Utility	
1	Public Side	0	
1	Passthrough Side	0	



Synchrolock <u>SAMPLE APPLICATION</u> Symmetrical Relationship Jack and Jill Bathroom

Synchrolock Installed Door



Privacy Protected utility sharing mode

Both sides can access the shared utility from each bedroom one at a time, but cannot cross into the other bedroom

*Doors can be either sliding or swinging

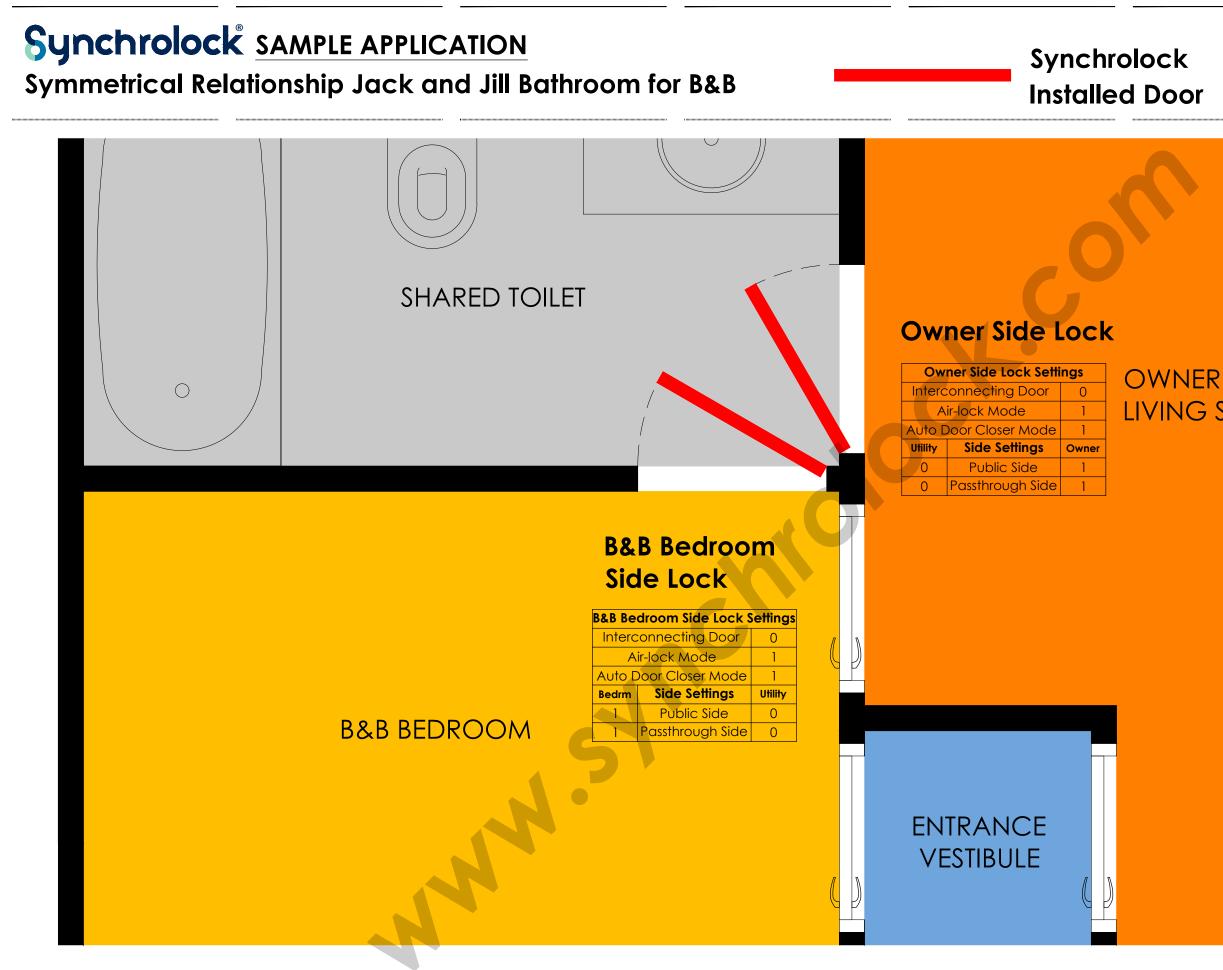
**Auto Door Closer is necessary

****More doors can be added with the same behaviour

*Diagram For Illustration Only

r May 2023 Version 1.0





Privacy Protected utility sharing mode

Both sides can access the shared utility from B&B Bedroom or Owner Space one at a time, but cannot cross into the other space

*Doors can be either sliding or swinging

**Auto Door Closer is necessary

***More doors can be added with the same behaviour

*Diagram For Illustration Only

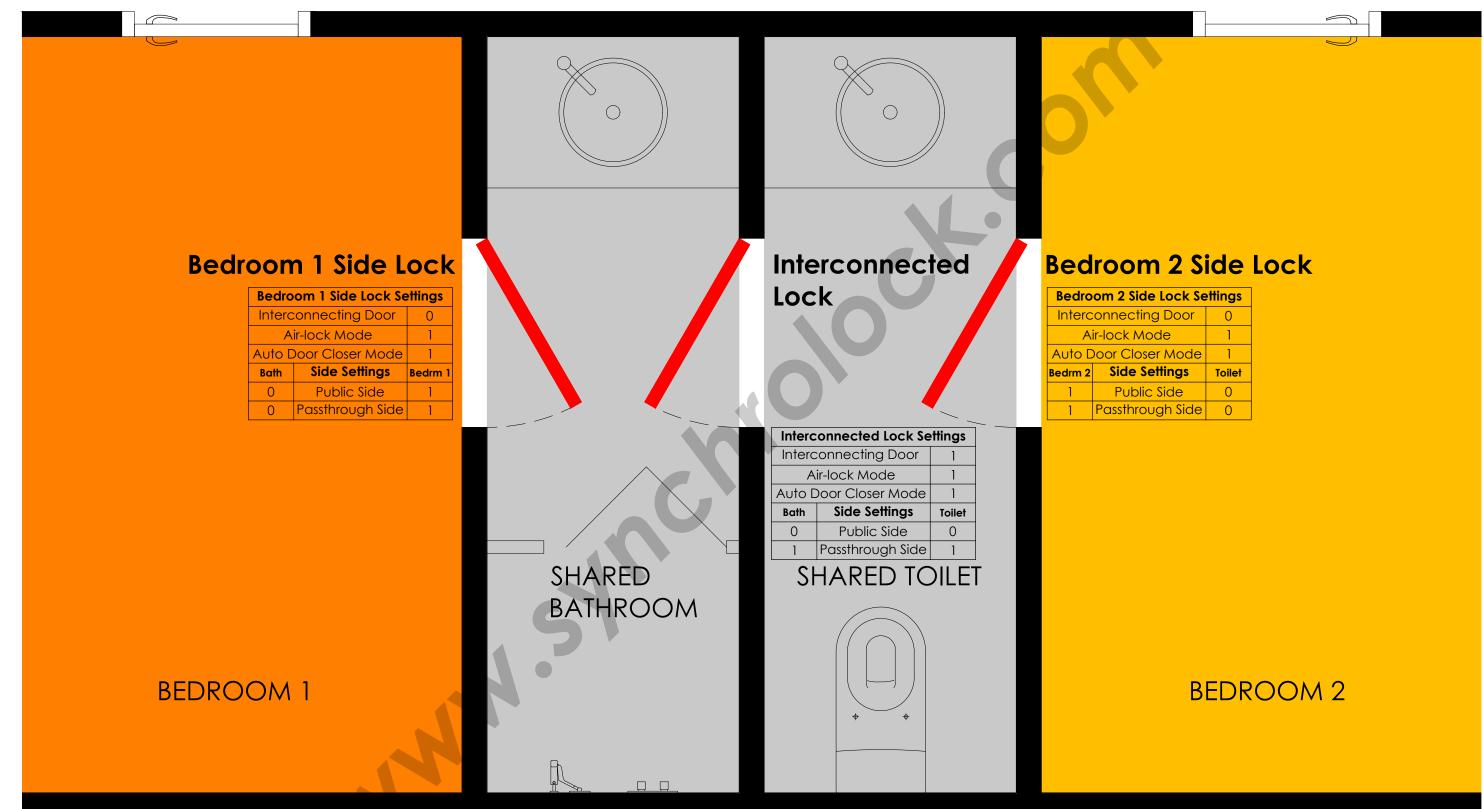
May 2023 Version 1.0





Symmetrical Relationship J&J Bathroom with Interconnected Door

Synchrolock Installed Door



Privacy Protected utility sharing mode. Bedroom 1 user can access the bathroom and bedroom 2 user can access the toilet simutaneously. User from bedroom 2 cannot access bathroom when the toilet is being accessed by user from bedroom 1, vice versa.

*Doors can be either sliding or swinging **Auto Door Closer is necessary ***Only 1 interconnected door can be set **** Handle Lock only available using interconnected door

*Diagram For Illustration Only

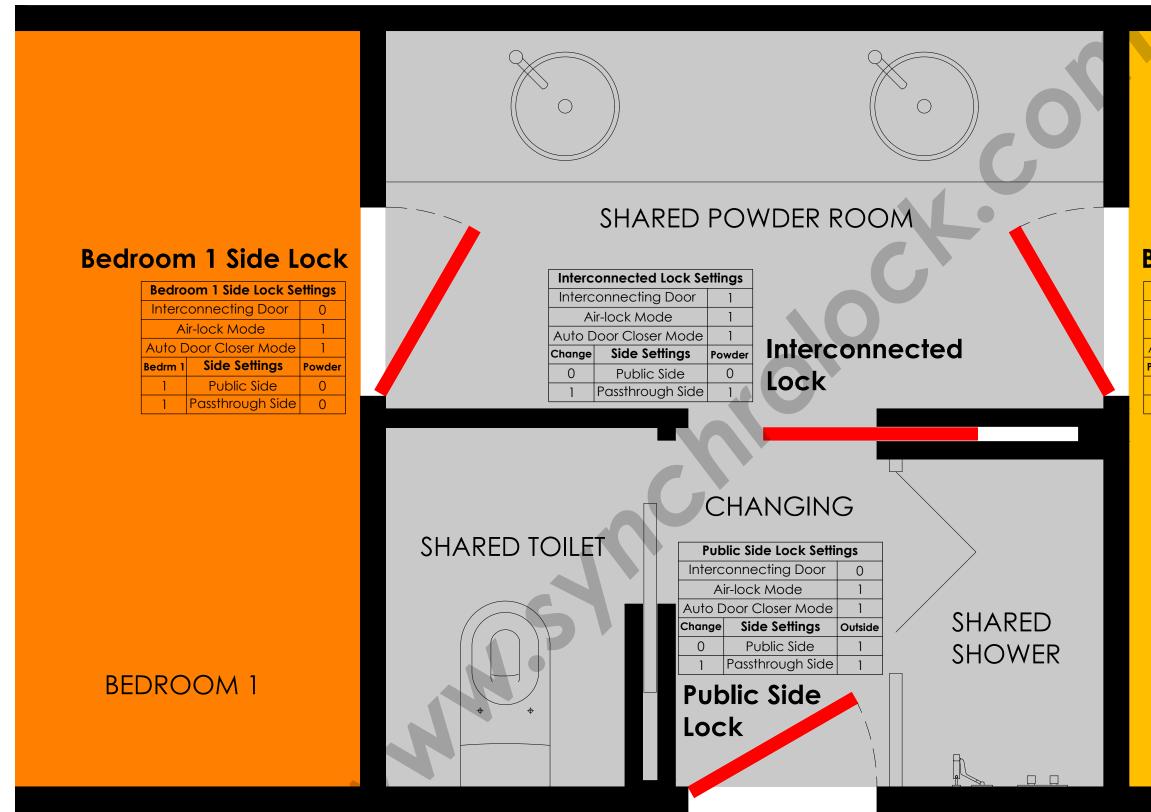
May 2023 Version 1.0

Lock Settings		
g Door	0	
de	1	
r Mode	1	
ttings	Toilet	
	0	
Side	0	
side gh Side	0	



Asymmetrical Relationship J&J Bathroom with Interconnected Door

Synchrolock Installed Door May 2023 Version 1.0



Privacy Protected utility sharing mode. Initial access from bedrooms 1 & 2, passing through the interconnected door will restrict access to the powder room as well. Initial access from outside into changing room, passing through the interconnected door into powder room will restrict access to the public side door as well. Otherwise, Powder room accessed by either Bedroom 1 or 2, and changing room accessed by public side door, can exist simutaneously.

*Doors can be either sliding or swinging **Auto Door Closer is necessary ***Only 1 interconnected door can be set **** Handle Lock only available using interconnected door

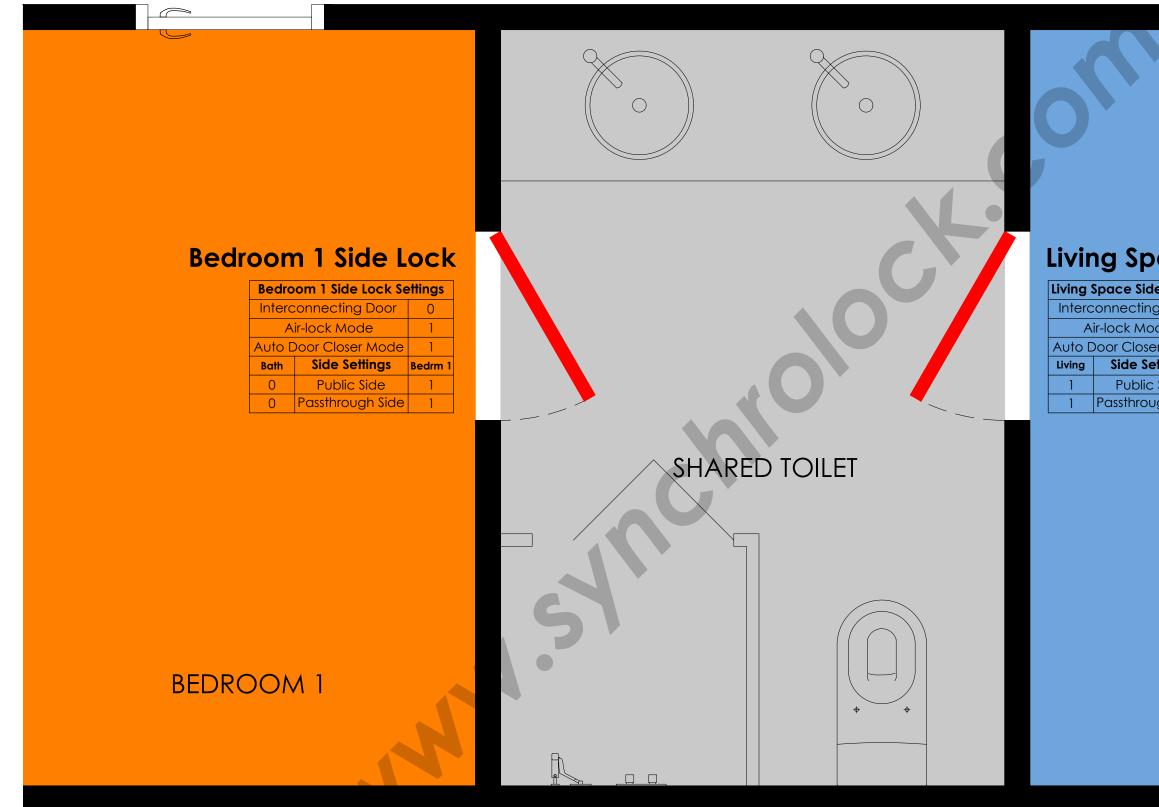
Bedroom 2 Side Lock

Bedroom 2 Side Lock Settings			
Interc	0		
А	1		
Auto D	1		
Powder	Side Settings	Bedrm 2	
0	Public Side	1	
0	Passthrough Side	1	



Asymmetrical Relationship J&J Bathroom

Synchrolock Installed Door



Privacy Protected Bedroom only utility sharing mode

Both sides can access the shared utility from each space one at a time, exit is only available for bedroom if entered from bedroom.

Exit always available towards Living Space

*Doors can be either sliding or swinging **Auto Door Closer is necessary ***More doors can be added with the same behaviour

r May 2023 Version 1.0

Living Space Side Lock

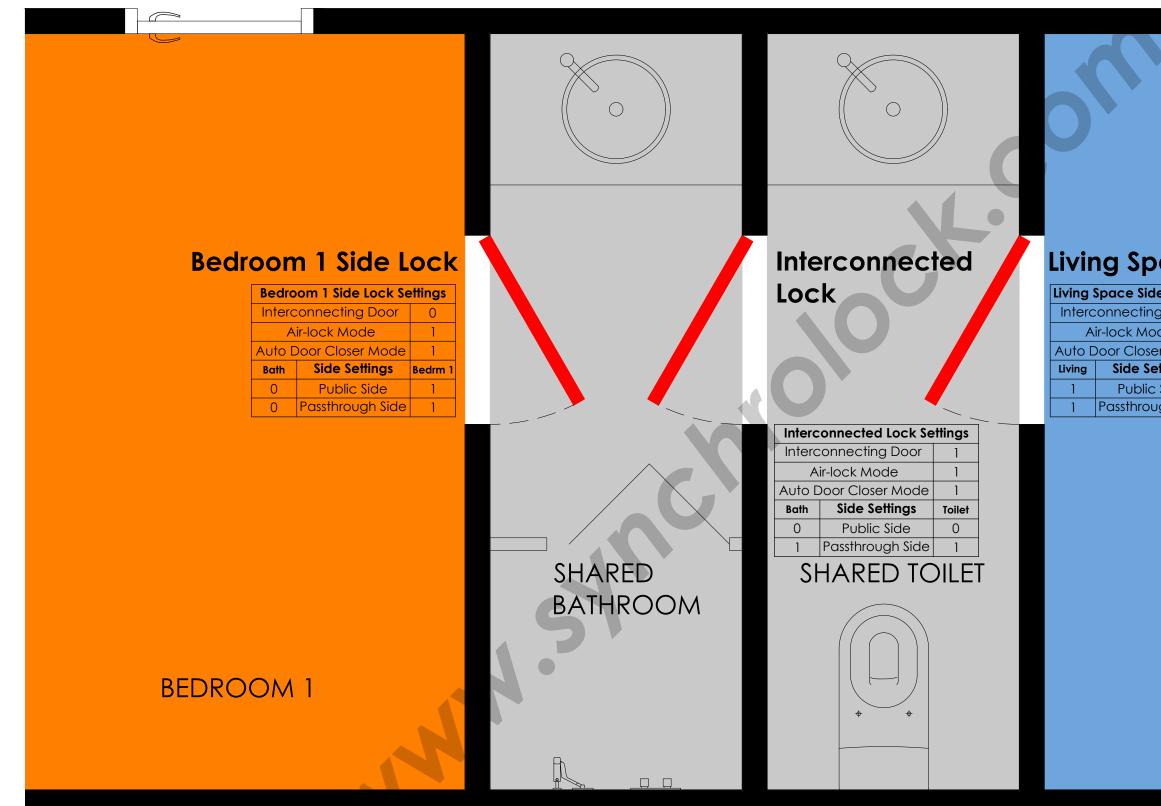
e Lock Settings			
, Door	0		
de	1		
r Mode	1		
ttings	Toilet		
Side	0		
gh Side	1		

LIVING SPACE



Asymmetrical Relationship J&J Bathroom with Interconnected Door

Synchrolock Installed Door



Privacy Protected utility sharing mode. Bedroom 1 user can access the bathroom and living space user can access the toilet simutaneously. User from living space cannot access bathroom when the toilet is being accessed by user from bedroom 1, vice versa. Exit is always available towards the living space.

*Doors can be either sliding or swinging **Auto Door Closer is necessary ***Only 1 interconnected door can be set **** Handle Lock only available using interconnected door

r May 2023 Version 1.0

Living Space Side Lock

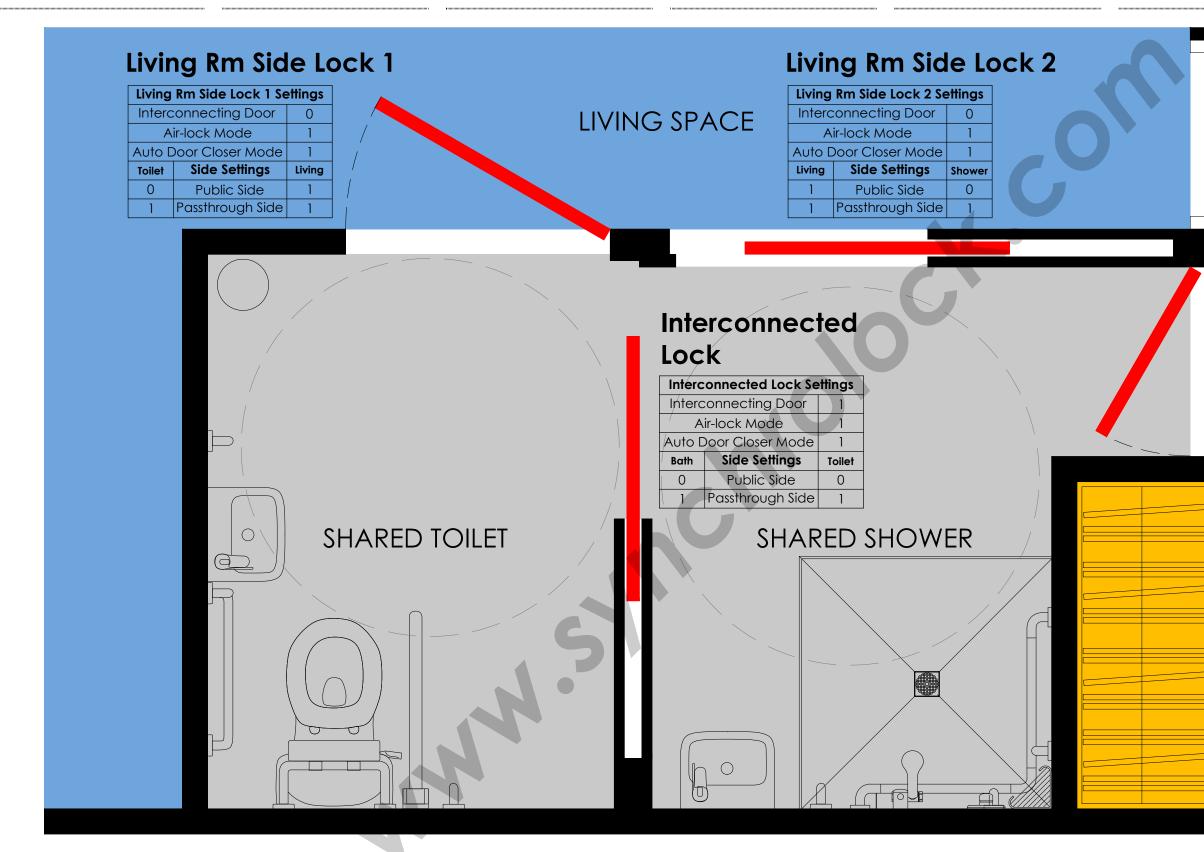
e Lock Settings			
, Door	0		
de	1		
r Mode	1		
ttings	Toilet		
Side	0		
gh Side	1		

LIVING SPACE



Asymmetrical Relationship J&J Bathroom with Interconnected Door

Synchrolock Installed Door



Privacy Protected utility sharing mode. Bedroom 1 user can access the shower and living space user can access the toilet simutaneously. User from living space cannot access shower when the toilet is being accessed by user from bedroom 1. Exit is always available towards the living space.

*Doors can be either sliding or swinging **Auto Door Closer is necessary ***Only 1 interconnected door can be set **** Handle Lock only available using interconnected door

May 2023 Version 1.0

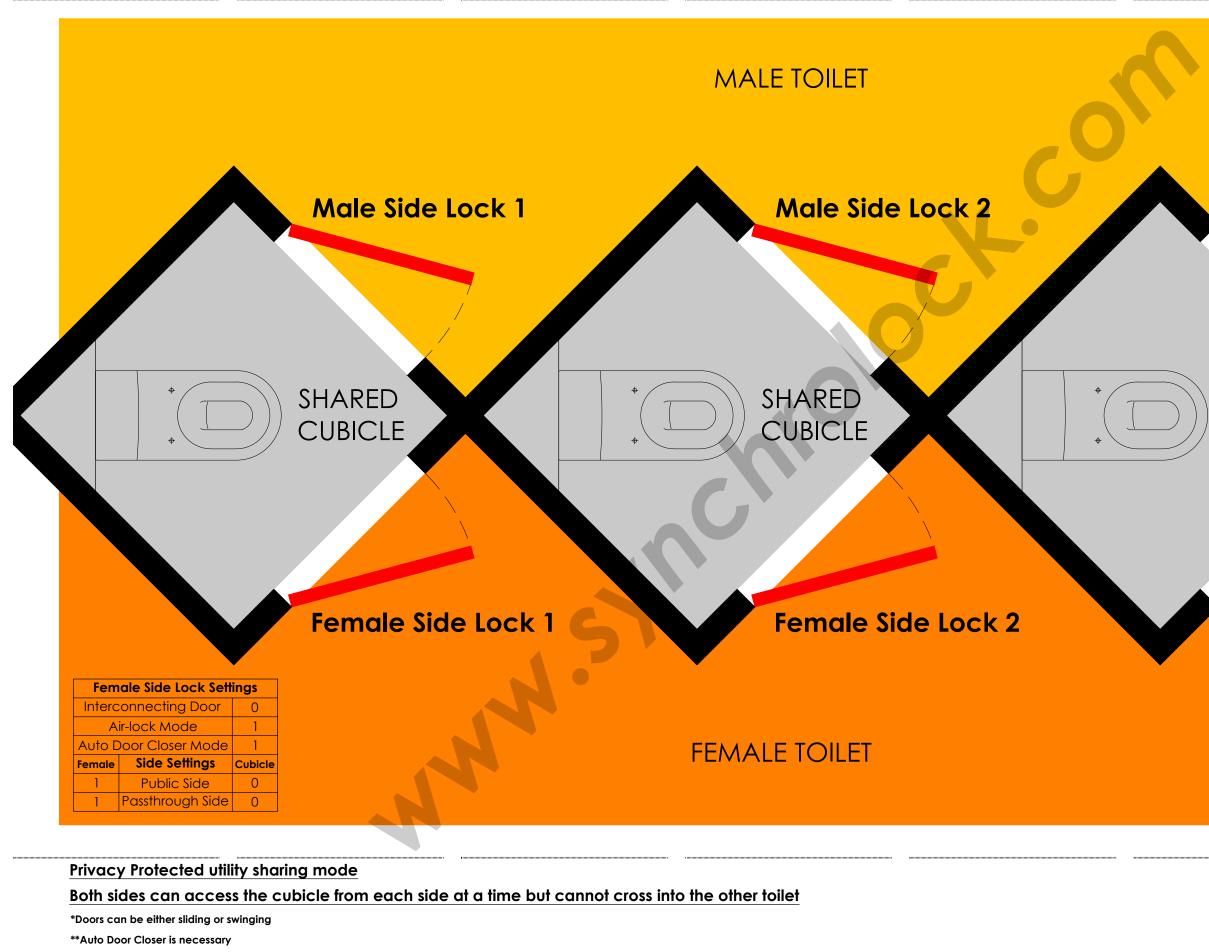
Bedroom 1 Side Lock

Bedroom 1 Side Lock Settings			
Interc	0		
Air-lock Mode 1			
Auto D	1		
Bedrm 1 Side Settings		Toilet	
1	Public Side	0	
1	Passthrough Side	0	



Synchrolock[®] SAMPLE APPLICATION Equal Relationship Public dual access bathroom

Synchrolock Installed Door



***More doors can be added with the same behaviour

r May 2023 Version 1.0

Male Side Lock Settings			
Interconnecting Door 0			
Air-lock Mode		1	
Auto Door Closer Mode		1	
Male	Side Settings	Cubicle	
1	Public Side	0	
1	Passthrough Side	0	

Male Side Lock 3



Female Side Lock 3

arashima